

The autoTRADER.ca Price Index offers a monthly view of the Canadian automotive market by analyzing vehicle pricing data associated with over 450,000 new and used vehicle listings, bringing you the latest

OVERVIEW

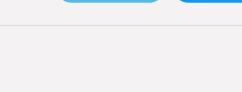
in pricing shifts and trends over time.

SEPTEMBER 2020


\$ 18,450 \$ 37,401 <u>▲ 2.6% мом</u> 3.8% yoy

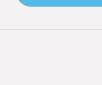
NATIONAL MEDIAN PRICE

Marketplace Index (Cars, SUVs, Trucks)

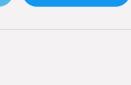


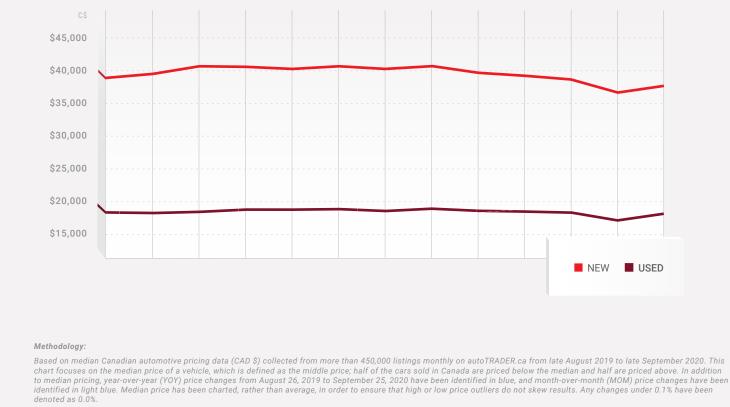






▲ 5.5% MON





NATIONAL MEDIAN PRICE By Body Type

SEPTEMBER 2020

SEPTEMBER 2020

\$28,665 **— 0.0%** yoy **- 0.0%** yoy

▲ 6.0% yoy



▲ 2.3% yoy

\$37,386

▲ 9.3% yoy

\$58,122

▲ 6.7% yoy

MEDIAN PRICE By Manufacturer Origin



British Columbia Manitoba and Saskatchewan \$40,109 \$41,379 **▲ 1.9%** мом

▲ 8.5% MON

By Region (MOM)

\$19,400

By Region (YOY)

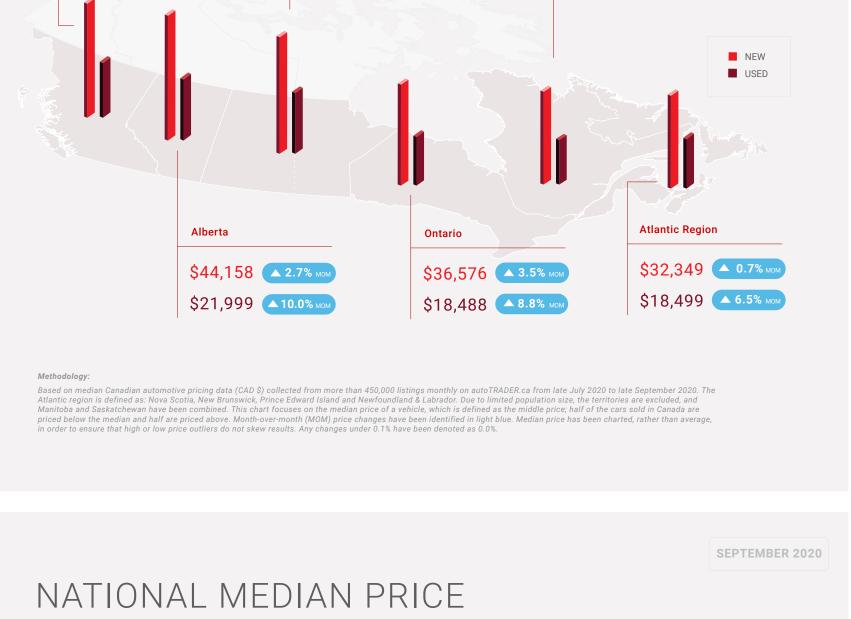
British Columbia

\$19,400

\$40.109 1.9% you

▼ 2.9% yoy

NATIONAL MEDIAN PRICE



▲ 0.2% MON

\$22,900 **4** 9.1% MON

Québec

Québec

\$33,465 (4) 1.6% YOY

\$15,995 **2.1%** vov

NEW USED

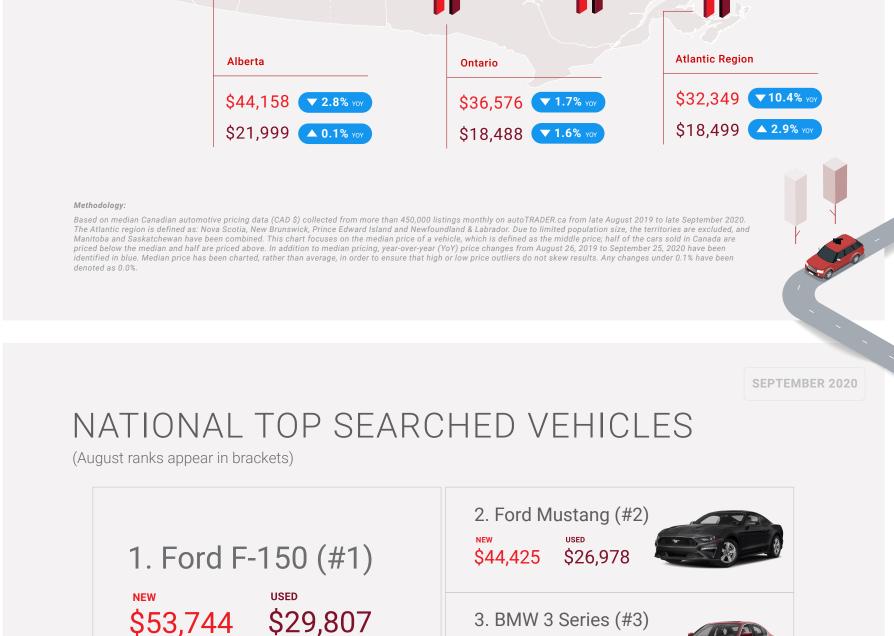
\$33,465 **(A)** 2.6% MON

\$15,995 **— 0.0%** мом

Manitoba and Saskatchewan

\$41,379 **(> 6.2%** yov

\$22,900 🔻 3.8% 10



\$58,299

\$18,500

4. Mercedes Benz C-Class (#4)

5. Honda Civic (#5)

6. Porsche 911 (#6)

9. Toyota RAV4 (#8)

10. Jeep Wrangler (#10)

8. Chevrolet Corvette (#7)

7. BMW M (#9)

\$28,900

\$8,995

\$99,900

\$55,800

\$49,500

\$22,495

\$32,968

■ NEW ■ USED | C\$

\$60,729

\$31,899

\$166,532

\$104,804

\$97,127

\$32,896

\$55,122

Methodology: Based on the top ten most commonly searched vehicles for new and used listings, on autoTRADER.ca from late August 2020 to late September 2020. Prices indicated refer to the median new and median used price for each vehicle, averaged across all trim levels.

SEPTEMBER SUMMARY autoTRADER.ca continues to closely monitor Canadian car pricing trends month-over-month and year-over-year, leveraging robust data from over 450,000 new and used vehicle listings on the marketplace. Between August 26 and September 25, 2020, national median new and used vehicle listing prices recorded a month-over-month increase. A notable surge in consumer demand coupled with a shortage of vehicle availability has led to a supply and demand mismatch, which may have influenced median pricing compared to the previous month. The uncertainty in the market driven by the ongoing COVID-19 pandemic will continue to play a major role in the economy, thus influencing vehicle prices. We will continue to monitor these pricing behaviours and report our findings in next month's Price Index. National median vehicle prices record month-over-month increase The median price of a new vehicle across Canada settled at \$37,401 in September, representing a 2.6% increase month-over-month. Prices declined 3.8% year-over-year, however, the drop remained lower compared to the last few months. Meanwhile, the median price of a used vehicle stood at \$18,450, accounting for a 5.5% increase month-over-month, likely due to increased demand and limited vehicle inventory. Prices increase across all body types with trucks experiencing highest month-over-month lift New vehicles experienced an increase in prices across all segments (sedans, SUVs, trucks). New trucks finished the month at \$58,122, accounting for an increase of 5.2% month-over-month and 9.3% year-over-year. As for new SUVs prices, they've grown by 3.4% month-over-month and 2.3% year-over-year

arriving at \$37,386. New sedans settled the month at \$28,665, with a month-over-month increase of 2.2%

Used vehicles displayed month-over-month increases across body types, whereas year-over-year growth remained flat for SUVs and sedans. Used SUVs closed the month at \$21,995 representing a 5% increase

prices experienced a 14.3% increase month-over-month, making it the segment with the highest monthly

Examining prices by manufacturer origin, there were month-over-month increases for both new and used

month-over-month and a 1.4% increase year-over-year. North American new vehicles settled at \$50,204, a

3.9% increase month-over-month and a 4.1% increase year-over-year. Asian manufactured new vehicles

Looking at how regionality impacts prices across Canada, both new and used vehicle prices are rising in all regions month-over-month. Ontario saw the highest month-over-month increase for new vehicle prices

at 3.5% landing at \$36,576, followed by Alberta with a 2.7% increase and Québec with a 2.6% increase.

experienced a steep increase of 9.1% and 8.5% month-over-month, respectively, alongside Alberta at 10%

Consistent with the previous month, Alberta has the highest median new vehicle price at \$44,158,

Examining used car prices across the country, British Columbia, Manitoba and Saskatchewan

succeeding Manitoba and Saskatchewan at \$41,379 and British Columbia at \$40,109.

Used North American vehicles showed an 11.1% increase month-over-month, while prices remained flat year-over-year, hinting towards another sign of prices moving closer to "normal" given the market

vehicles. European new vehicles closed the month at \$52,396, accounting for a 3.2% increase

month-over-month, while used sedan prices recorded a 3.4% increase month-over-month. Used truck

conditions. European and Asian manufactured used vehicles saw an increase of 4.2% and 3.2% month-over-month, respectively. Ontario, Alberta and Québec experience highest month-over-month increase in new vehicle prices

experienced an increase of 2% month-over-month and 5% year-over-year.

and year-over-year increase of 6%, consistent with last month's upward climb.

European new and used vehicle prices record growth

pricing increase.

and Ontario at 8.8% increases respectively month-over-month. With the exception of Atlantic Canada and Alberta, prices are still low year-over-year, but the differences are getting closer. Québec remains the most economical in terms of used car prices with the lowest median used vehicle price at \$15,995. For media inquiries, please contact Kevin Cheng: kevin.cheng@trader.ca | 416.666.0663



auto TRADER.ca

Price

Index